



Access and Power Integration Solution for Mercury



Altronix T3M75XK3D is a 16-door access and power integration kit which includes Altronix power and sub-assemblies along with factory installed wire management and wire assemblies that are pre-configured with terminal blocks for Mercury hardware. This unit provides ample power and dual voltage outputs to support Mercury platform controllers and locking devices. The T3M75XK3D accommodates eight (8) Dual Reader Interface Modules. Trove Plus simplifies field installations and provides reliable, robust critical power and control for the most demanding applications.

*Also compatible with these authentic Mercury partners:

AccessNsite, Ávigilon, BadgePass, BluBox, Feenics, Genetec, Idénticard, IMRON, Johnson Controls, Kastle, Keri Systems, LockState, Maxxess, Midpoint Security, NLSS, Open Options, Panasonic i-PRO MonitorCast, Quintron, RS2, S2 Security, Schneider Electric, Vanderbilt





T3M75XK3D - includes
(1) eFlow104NB, (1) eFlow102NB, (2) ACMS8CB,
(2) PDS8CB, wire harnesses and finger duct

Mercury boards are not included

Key Features

- Accommodates the following Mercury controllers: 8 MR52
- Convenient knockout configuration:
- One (1) single knockout 2" Conduit
 - Two (2) double knockout 1.25" Conduit and 1.5" Conduit
- Thirteen (13) double knockouts 3/4" Conduit and 1" Conduit
- Unit includes:
 - Removable backplane
 - 3" high finger duct for wire management
 - Custom Wire Harnesses for power distribution and controller connections
- Supervision
 - AC Fail
 - Battery Fail and Battery Presence
 - Low power shutdown

- 16 AWG galvanized steel backplane simplifies board layout and wire management
- Enclosure accommodates up to four (4) 12VDC/12AH batteries
- Agency Listings:
 - All Altronix components of this Trove kit are UL Listed sub-assemblies. Please refer to the Sub-Assembly Installation Guides for further information
 - UL: UL294 Access Control System
 - cUL: CAN/ULC s319-05 Electronic Access Control Systems
 - CE European Conformity
- Lifetime Warranty*

^{*}Altronix Power Supply/Chargers and Sub-Assemblies only



Access and Power Integration Solution for Mercury



Specifications -

Power Supply/Charger 1 (eFlow104NB):

Input

Voltage 120VAC, 60Hz, 4.5A

Input Fuse 6.3A/250V

Output

Voltage 24VDC @ 10A Auxiliary 1A (unswitched)

Protection Overvoltage protection. Filtered and regulated

Power Supply/Charger 2 (eFlow102NB):

Input

Voltage 120VAC, 60Hz, 3.5A

Input Fuse 5A/250V

Output

Voltage 12VDC @ 10A Auxiliary 1A (unswitched)

Protection Overvoltage protection. Filtered and regulated

Both Power Supplies:

Battery Charging

Capacity 12VDC/12AH (4 within enclosure)

40AH/65AH (requires separate enclosure)

Type Sealed lead acid or gel type Failover Upon AC loss, instantaneous

Batteries are sold separately Fire Alarm Disconnect

Supervised Latching or non-latching

EOL 10K Resistor

Supervision

AC Failure Form "C" contacts
Battery Form "C" contacts

Low DC Power Shutdown

Shuts down DC output terminals if battery voltage drops below 71-73% for 12V units and 70-75% for 24V units (depending on the

power supply). Prevents deep battery discharge

Indicators (LED)

AC Input 120VAC is present

DC Output Powered

Battery Discharged or not connected

Two (2) Dual Input Power Distribution Modules (PDS8CB):

Input

Voltage 24VDC from eFlow104NB, 12VDC from eFlow102NB

Input PTCs 9A

Outputs

Voltage 12VDC and/or 24VDC Any of the eight (8) power outputs are selectable

to follow power Input 1 or Input 2

Individual outputs may be set to OFF position for servicing

Output PTCs 2.5A

Indicators (LED)

DC Output Eight (8) individual output LEDs

Green: 12VDC Red: 24VDC Two (2) Dual Input Access Power Controllers (ACMS8CB):

Input

Voltage 24VDC from eFlow104NB, 12VDC from eFlow102NB

Input PTCs 9A

Outputs

Voltage 12 or 24VDC individually selectable Eight (8) selectable 12VDC - 24VDC independently controlled outputs or eight (8) indepently controlled Form "C" relay outputs:

a) Fail-Safe and/or Fail-Secure power outputs b) Form "C" Relays, 28VAC or VDC @ 2.5A Rated

c) Auxiliary power outputs (unswitched)

d) Any combination of the above

Any of the eight (8) PTC protected power outputs are selectable

to follow power Input 1 or Input 2

Individual outputs may be set to OFF position for servicing

Output PTCs 2.5A

Indicators (LED)

Red LEDs Outputs are triggered (relays energized)

Blue LED FACP disconnect is triggered

Individual voltage LEDs:
Green: 12VDC
Red: 24VDC

T3M75XK3D Kit:

Agency Listings

All components of this Trove kit are UL Listed sub-assemblies
Please refer to the corresponding Sub-Assembly Installation Guides

for further information

CE European Conformity

Physical and Environmental:

Dimensions (H x W x D)

Enclosure: 36.12" x 30.125" x 7.06" (917.5mm x 768.1mm x 179.3mm) Shipping: 40.75" x 35.25" x 12" (1035.1mm x 895.4mm x 304.8mm)

Weight (approx.)

Product: 85.6 lb. (38.83 kg) Shipping: 98.8 lb. (44.82 kg)

Temperature

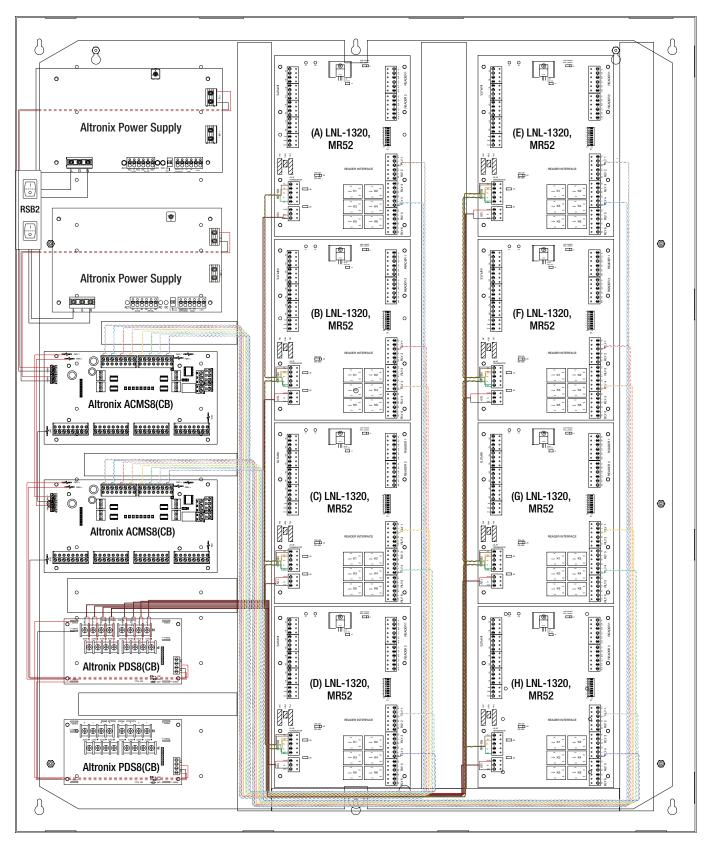
Operating 0°C to 49°C (32°F to 120°F) Storage - 20°C to 70°C (- 4°F to 158°F)

Relative Humidity 85% +/- 5% BTU/Hr. (approx.): 263 BTU/Hr.



Access and Power Integration Solution for Mercury







Access and Power Integration Solution for Mercury



Accessories (order separately)



LINQ2 - Network Supervision

Altronix LINQ2 Network Communication Module provides remote supervision, control and monitoring over LAN/WAN

- Remotely reports accurate power diagnostics
- Controls power and resets devices
- Reports system diagnostics via Email



WM5, WM25, WM100 - Magnetic Cable Tie Mounts

Altronix WM5, WM25, and WM100 are packs of 5, 25 or 100 magnetic cable tie mounts respectively. They accommodate standard zip ties or velcro straps.

These are ideal for wire management in our Trove series.




MM4, MM8, MM12, MM24 - Magnetic Mounting Solution


Altronix mounting magnets accommodate screws and nylon standoffs to allow for mounting various boards/ accessories in any metal enclosure or backplane.



BR1 - Sub-Assembly Mounting Bracket

Altronix BR1 mounting bracket is compatible with Altronix Maximal and Trove enclosures. It allows to mount one (1) PD4UL(CB), PD8UL(CB), ACM4(CB), MOM5, VR6, PDS8, NetWay5B or LINQ8PD(CB) sub-assembly on the enclosure's inside wall, saving valuable space.





Typical battery/wiring setup with Trove3 Enclosure (not included)

TROVE3BWC / TROVE3SWC - Battery/Wire Trough Enclosure

Altronix Trove3BWC and Trove3SWC are dual-purpose enclosures that can be used as wiring troughs or battery cabinets when mounted above or below (Trove3BWC) or on either side (Trove3SWC) of the Trove integrated power and access solution. The knockouts on the Trove3BWC and Trove3SWC have been strategically placed to line up with the Trove3 allowing for easy conduit connections between cabinets. Trove3BWC and Trove3SWC include cam locks and 2 tamper switches each to ensure access to wiring and batteries is secure.



Access and Power Integration Solution for Mercury



Dimensions and Drawing -

Dimensions (H x W x D approximate)

36.12" x 30.125" x 7.06" (917.5mm x 768.1mm x 179.3mm)

