

T3SK758 (Kit)

Access & Power Integration Solution for Software House

Altronix T3SK758 kit consists of Trove3 enclosure and TSH3 Software House/Altronix backplane with 24VDC @ 10A and 12VDC @ 10A power supply/chargers, eight (8) fuse protected output access control module and eight (8) fuse protected output power distribution module. This kit also accommodates various combinations of Software House boards for up to eight (8) doors in a single enclosure. Trove simplifies board layout and wire management, reduces installation time and labor costs.

SOFTWARE HOUSE





Software House boards are not included

Key Features

- Accommodates the following Software House controllers: iStar Ultra GCM and iStar Ultra ACM boards or iSTAR Pro GCM and iSTAR ACM SE/PRO ACM boards, as well as I8, R8, and I8-CSI boards
- Convenient knockout configuration:
 - One (1) single knockout 2.415" (2" Conduit)
 - One (1) double knockout 1.948" (1.5" Conduit) / 1.701" (1.25" Conduit)
 - Sixteen (16) double knockouts 1.362" (1" Conduit) / 1.115" (3/4" Conduit)
- 16 AWG galvanized steel backplane simplifies board layout and wire management

- Enclosure accommodates up to four (4) 12VDC/12AH batteries
- Supervision
 - AC Fail
 - Battery Fail and Battery Presence
- Agency Listings:
 - All Altronix components of this Trove kit are UL Listed sub-assemblies. Please refer to the Sub-Assembly Installation Guides for further information
 - UL: UL294 Access Control System
 - cUL: CAN/ULC s319-05 Electronic Access Control Systems
 - CE European Conformity
- Lifetime Warranty*

^{*}Altronix Power Supply/Chargers and Sub-Assemblies only



T3SK758 (Kit) -

Access & Power Integration Solution for Software House



Specifications —

Power Supply 1 (AL1024ULXB2):

Input

Voltage 115VAC 60Hz, 4.2A max.

Input Fuse 5A/250V

Output

Voltage 24VDC

Current 10A @ 24VDC continuous max.

Other Overvoltage protection. Filtered and regulated

Power Supply 2 (AL1012ULXB):

Input

Voltage 115VAC, 60Hz, 2.6A max.

Fusing 5A/250V

Output

Voltage 12VDC

Current 10A @ 12VDC continuous max.

Other Overvoltage protection. Filtered and regulated

Both Power Supplies:

Battery Charging

Capacity 12VDC/12AH (2 within enclosure)

40AH/65AH (requires separate enclosure)

Type Sealed lead acid or gel type
Failover Upon AC loss, instantaneous

Batteries are sold separately

Supervision

AC Failure Form "C" contacts
Battery Form "C" contacts

Indicators (LED)

Input 115VAC is present

DC Output Powered

Battery Discharged or not connected

Power Distribution Module (PD8UL):

Input

Voltage 12VDC from AL1012ULXB

Outputs

Voltage 12VDC Fuses 3.5A/250V

Indicators (LED)

Green LED DC Output

Access Power Controller (ACM8):

Input

Voltage 24VDC from AL1024ULXB2

Input Fuse 10A/250V

Outputs

Voltage 24VDC

Eight (8) 24VDC independently controlled fused outputs:

a) Fail-Safe and/or Fail-Secure power outputs Form "C" Relays rated 28VAC or VDC @ 2.5A

b) Auxiliary power outputs (unswitched)

c) Any combination of the above

Output Fuses 3.5A/250V

Indicators (LED)

Red LEDs Outputs are triggered (relays energized)

Green LED FACP disconnect is triggered

T3SK758 Kit:

Agency Listings

All components of this Trove kit are UL Listed sub-assemblies Please refer to the corresponding Sub-Assembly Installation Guides

for further information

CE European Conformity

Physical and Environmental Dimensions (H x W x D)

Enclosure:

36.12" x 30.125" x 7.06" (917.5mm x 768.1mm x 179.3mm)

Shippina:

40.75" x 35.25" x 12" (1035.1mm x 895.4mm x 304.8mm)

Weight (approx.)

Product 84.2 lb. (38.2 kg) Shipping 97.5 lb. (44.22 kg)

Temperature

Operating 0°C to 49°C (32°F to 120°F)
Storage -20°C to 70°C (-4°F to 158°F)

Relative Humidity 85% +/- 5% BTU/Hr (approx.): 217 BTU/Hr.




T3SK758 (Kit) -

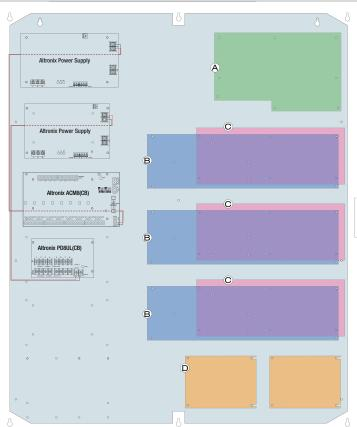
Access & Power Integration Solution for Software House



Access Controller Position Chart for the Following Models:

Software House	Pem Mounting
iStar Pro GCM	A
iStar Ultra GCM	B
iStar Pro ACM, iSTAR ACM SE	©
iStar Ultra ACM	D
18, R8 or 18-CSI	E







T3SK758 (Kit)

Access & Power Integration Solution for Software House



Accessories (order separately)



WM5, WM25, WM100 - Magnetic Cable Tie Mounts

Altronix WM5, WM25, and WM100 are packs of 5, 25 or 100 magnetic cable tie mounts respectively. They accommodate standard zip ties or velcro straps.

These are ideal for wire management in our Trove series.



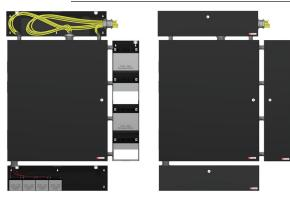
MM4, MM8, MM12, MM24 - Magnetic Mounting Solution

Altronix mounting magnets accommodate screws and nylon standoffs to allow for mounting various boards/ accessories in any metal enclosure or backplane.



BR1 - Sub-Assembly Mounting Bracket

Altronix BR1 mounting bracket is compatible with Altronix Maximal and Trove enclosures. It allows to mount one (1) PD4UL(CB), PD8UL(CB), ACM4(CB), MOM5, VR6, PDS8, NetWay5B or LINQ8PD(CB) sub-assembly on the enclosure's inside wall, saving valuable space.



Typical battery/wiring setup with Trove3 Enclosure (not included)

TROVE3BWC / TROVE3SWC - Battery/Wire Trough Enclosure

Altronix Trove3BWC and Trove3SWC are dual-purpose enclosures that can be used as wiring troughs or battery cabinets when mounted above or below (Trove3BWC) or on either side (Trove3SWC) of the Trove integrated power and access solution. The knockouts on the Trove3BWC and Trove3SWC have been strategically placed to line up with the Trove3 allowing for easy conduit connections between cabinets.Trove3BWC and Trove3SWC include cam locks and 2 tamper switches each to ensure access to wiring and batteries is secure.



T3SK758 (Kit)

Access & Power Integration Solution for Software House



Dimensions and Drawing -

Dimensions (H x W x D approximate)

36.12" x 30.125" x 7.06" (917.5mm x 768.1mm x 179.3mm)

